

[t] 800.413.8783 **■** 805.494.0622 **■** E-mail: service@sdcsecurity.com **■** 801 Avenida Acaso, Camarillo, CA 93012 **■** PO Box 3670, Camarillo, CA 93011

# INSTALLATION INSTRUCTIONS

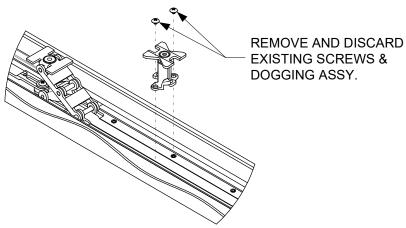
# LR100AREXK ADAMS RITE ELECTRIC LATCH RETRACTION DEVICE KIT MODELS: EX88, EX89 & EX76

### **RIM KIT INSTALLATION**

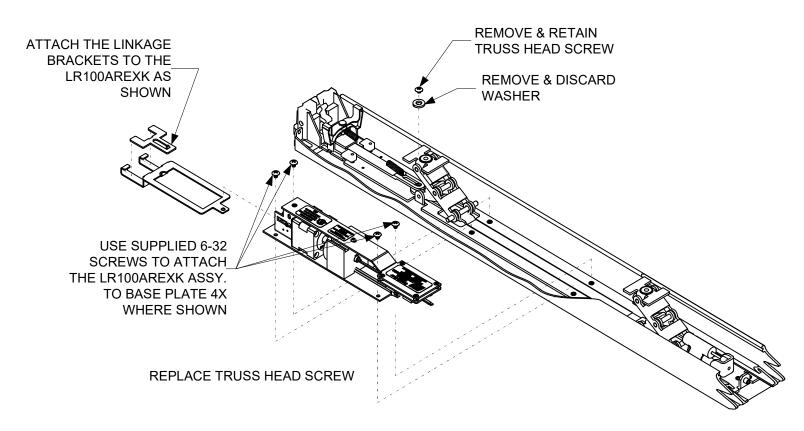
#### **ELECTRICAL DATA**

24VDC +/- 10% 1.5A inrush/200mA holding RED (+) BLK (-) PATENT #8,851,530

#### STEP 1

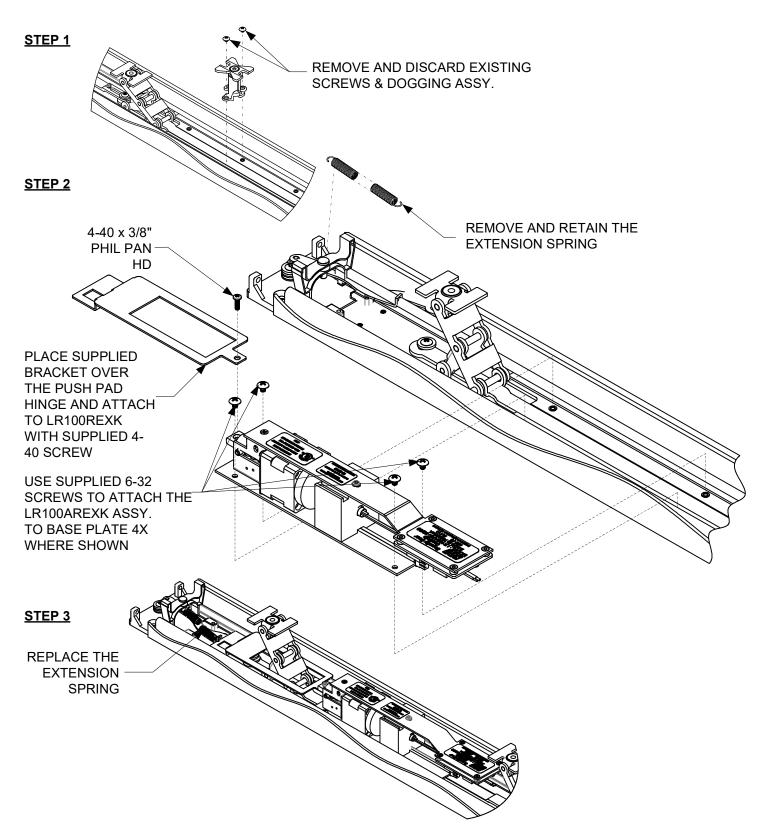


## STEP 2





# **VERTICAL ROD KIT INSTALLATION**



When retrofitting to existing vertical rod devices, adjustment of the rods is required for proper operation of the Electric Latch Retractor. Once the unit is properly installed, energize it so the latch is dogged down, then reconnect the vertical rods to the device and make the proper adjustments to the rods.